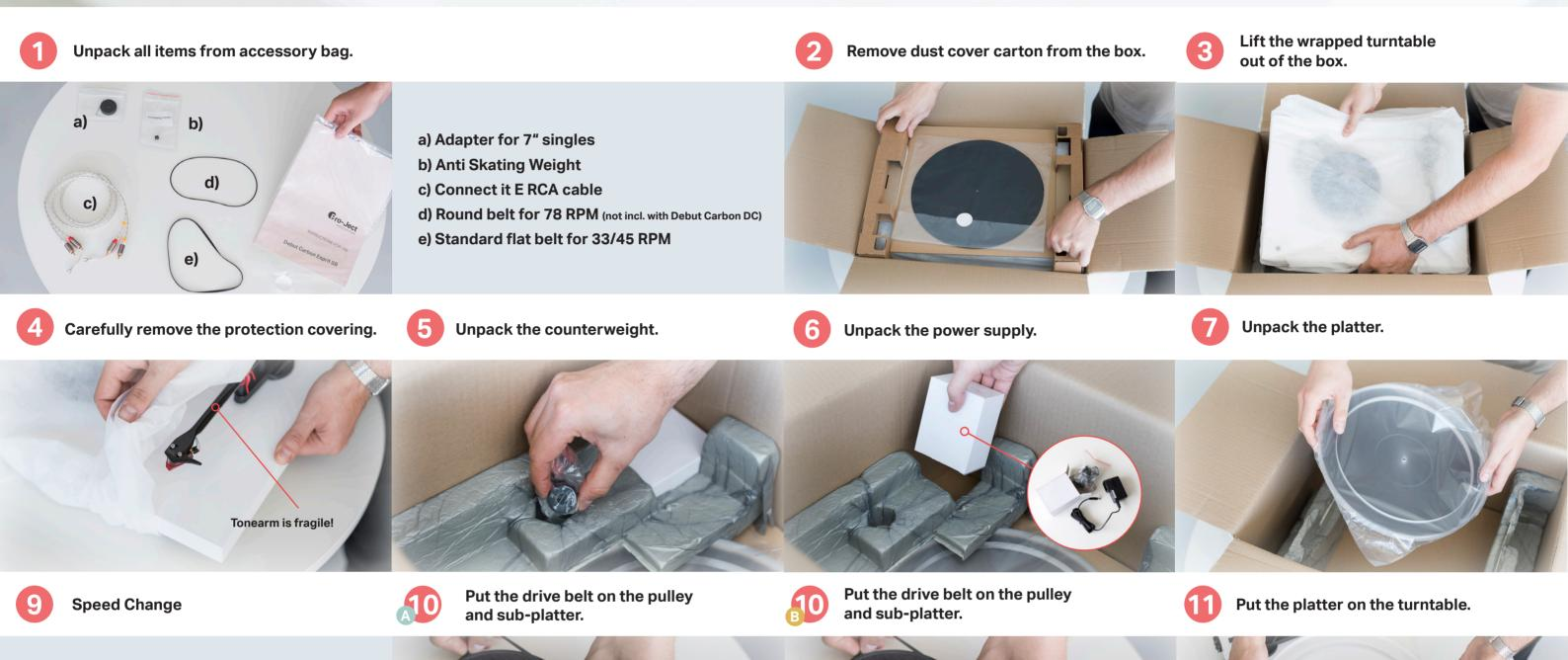


Debut Carbon Setup Guide

Please read before unpacking

Getting started:

- Make sure to have enough space to unpack your turntable.
- Always unpack and setup in a clean enviroment.
- Important for warranty: Do not throw packaging away.
- Setup is demonstrated with Debut Carbon Esprit SB.





-OR-

Debut Carbon Esprit SB Debut Carbon RecordMaster HiRes



17


Put the counterweight in place.

Manual Speed Change: Small pulley Ø 33 RPM Large pulley Ø 45 RPM




Remove the needle protection cover.

Put a record on the platter.



Place the tonearm between platter and armrest.





Unpack Dust Cover and put it on the

Balance the tonearm so it stays level by

turning the counterweight forwards and

backwards on the rod.

turntable.



Put the loop of the Anti Skating Weight in the second groove on the tonearm post.







Connect to your hifi-system and enjoy

your music!

Find possible sets on the backside of this paper.

Turn the front dial of the counterweight (not the whole weight) so the '0' is in line with marker at the back of the tonearm.

18

19 Turn the whole counterweight counterclockwise until the scale reads 18.




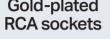


Debut Carbon

Connect to any amp with integrated phono amplifier or use an external phono preamp.

Features





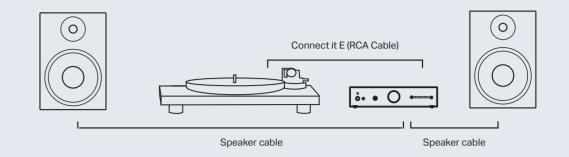
Tonearm



Included felt mat

Possible Setup:

Pro-Ject Speaker Box 5 S2 (bookshelf speaker) and Pro-Ject MaiA S2 (stereo integrated amplifier).



Debut Carbon Esprit SB

Connect to any amp with integrated phono amplifier or use an external phono preamp.

Features



Gold-plated

RCA sockets



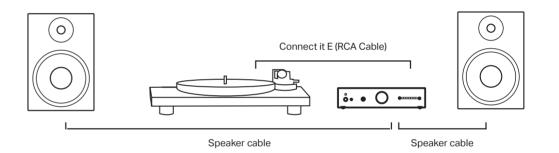
Carbon

Tonearm

Acrylic Platter

Possible Setup:

Pro-Ject Speaker Box 5 S2 (bookshelf speaker) and Pro-Ject MaiA S2 (stereo integrated amplifier).





Electronic **Speed Control**

Debut Carbon RecordMaster HiRes

Output Board: Record Level potentiometer, Input Switch, Line Out, USB Out, Optical Out. You can record your vinyl in high resolution formats.

Features



Output Board

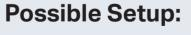


Tonearm

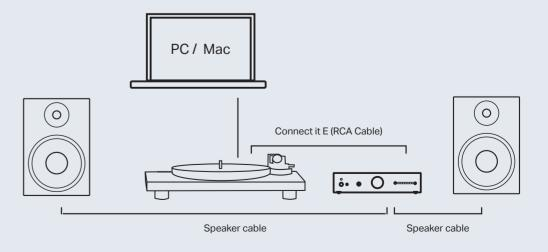
Carbon

Acrylic

Platter



Pro-Ject Speaker Box 5 S2 (bookshelf speaker) and Pro-Ject MaiA S2 (stereo integrated amplifier).





Electronic **Speed Control**